

Add a special layer of high-performance, commercial quality to your home kitchen with a BlueStar Salamander Broiler.

The four-position, adjustable grilling rack delivers perfect results, from "Pittsburgh-rare" steaks, to crispy chicken, to delicately broiled crab cakes, with cooking time virtually cut in half.

PRODUCT FEATURES

- Heavy-duty, commercial stainless steel contruction
- Two independently controlled infrared ceramic burners
- Powerful 19,500 BTUs
- 215 square inches of cooking space
- Large removable heavy-duty grilling rack
- Automatic electric ignition and re-ignition system
- Available in Natural or LP gas

SPECIFICATIONS

Product Dimensions: 25"W x 15"D x 14.625"H

Front Burner Rating: 11,000 BTUs
Rear Burner Rating: 8,500 BTUs

Electrical Requirements: 120V, 60Hz, 15 AMPS, 1 PH

(Unit must be on a Non-GFI, dedicated outlet)

Operating Gas Pressure: NAT: 5.0" WC, LP: 10" WC

Gas Line Size: 1/2"

Installation Clearance: See installation manual



MODEL CONFIGURATION

Salamander Broiler PRZSAL24V2

Wall Mount Accessories:

24" Wall Mount without shelf

36" Wall Mount with shelf

48" Wall Mount with shelf

60" Wall Mount with shelf

PRZSAL48WM

PRZSAL48WM

ADDITIONAL CUSTOMIZATION OPTIONS

- Knob colors
- Trim options

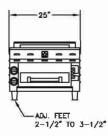
All specifications subject to change without notice.

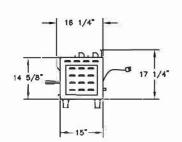
Contact BlueStar Customer Service at (800) 449 - 8691

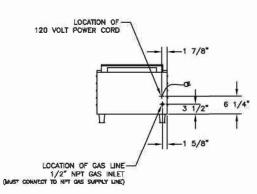
prior to installation or site preparation.

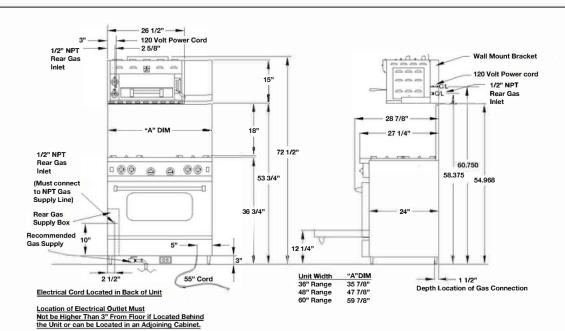
BLUESTAR SALAMANDER BROILER SERIES











SPECIFICATIONS:

- ELECTRICAL REQUIREMENTS _ _ _ 120V, 60Hz, 15 AMPS, 1 PH (UNIT MUST BE ON A NON-GR, DEDICATED DUTLET)

WASHINGTON TO SEE THE TOP I TO

OPERATING GAS PRESSURE _ _ _ NAT: 5.0" WC

INSTALLATION_NOTES:

- THIS UNIT MUST BE INSTALLED WITH A HOOD.
- HOOD SIZE AND CFM WILL VARY DEPENDING ON SIZE OF RANGE.
- FOR A COUNTER TO MODEL A MINIMUM SHOULD BE A 36" 900 CFM IS RECOMMENDED.
- MINIMUM COUNTER TOP HEIGHT INSTALLATION IS 48".
- COUNTER TOP UNITS MUST BE INSTALLED WITH FACTORY SUPPLIED LEGS.
- INSTALLATION CLEARANCE:
- . 6" SIDE WALL OR TOP CABINETS
- \cdot 0" rear wall. (Rear wall must be non-combustible and unit must be installed using our wall mount bracket)