

BlueStar has combined professional level features and handcrafted quality into the Culinary Series. From searing 15,000 BTU open burners to the extra-large convection oven, the Culinary Series is the perfect addition to any pro-style kitchen.

# PRODUCT FEATURES

- Restaurant-style 15,000 BTU open burners
- Precise 130° simmer burner
- Integrated wok cooking no wok ring needed
- Oversized convection oven accommodates full size
   18" x 26" baking sheet
- 1850° infrared broiler
- Available in 1.000+ colors and 10 metal trim finishes
- · Handcrafted in Pennsylvania since 1880
- · Includes standard island trim backguard
- · Available in Natural or LP gas

### **SPECIFICATIONS**

Range Dimensions: 29.875"W x 24"D x 36.75"H

Oven Interior: 26.438"W x 20"D x 15"H

Top Burner Rating: 15,000 BTUs Simmer Burner Rating: 1,300 BTUs Oven Burner Rating: 30,000 BTUs Infrared Broiler Rating: 15,000 BTUs

Electrical Requirements: 120V, 60Hz, 15 AMPs, 1 PH

(Unit must be on a Non-GFI, dedicated outlet)

Operating Gas Pressure: NAT: 5.0" WC, LP: 10.0" WC

Gas Line: 1/2"

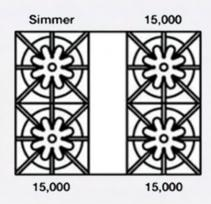


### **MODEL CONFIGURATION**

4 Burners

RCS304BV2

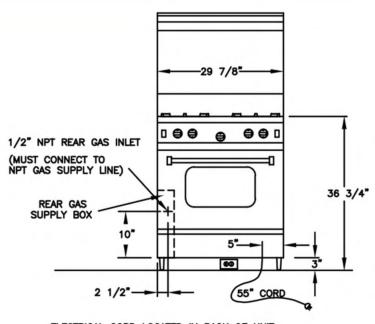
## **BURNER CONFIGURATION**



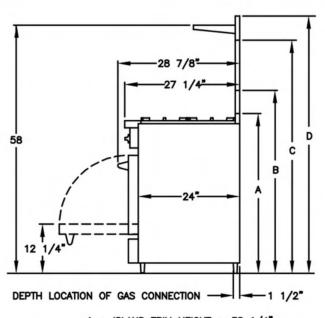
# **ADDITIONAL CUSTOMIZATION OPTIONS**

- 1,000+ Colors & finishes
- Knob colors
- Trim options

All specifications subject to change without notice. Visit www.bluestarcooking.com prior to site preparation or installation.



ELECTRICAL CORD LOCATED IN BACK OF UNIT LOCATION OF ELECTRICAL OUTLET MUST NOT BE HIGHER THAN 3" FROM FLOOR IF LOCATED BEHIND THE UNIT OR CAN BE LOCATED IN AN ADJOINING CABINET.



A - ISLAND TRIM HEIGHT - 38 1/4"
B - 6" STANDARD BACKGUARD HEIGHT - 43 1/4"
C - 17" BACKGUARD HEIGHT - 54 1/4"
D - HIGH SHELF BACKGUARD HEIGHT - 61"

#### SPECIFICATIONS:

· OVEN INTERIOR: \_ \_ \_ \_ \_ \_ 26.25"W x 20"D x 15"H

 $\cdot$  SIMMER BURNER RATING \_ \_ \_ \_ 9,000 BTU, 130°F

· TOP BURNER RATING \_ \_ \_ \_ \_ 15,000 BTU

· INFRARED BROILER RATING \_ \_ \_ \_ 15,000 BTU

· OVEN BURNER RATING \_ \_ \_ \_ \_ 30,000 BTU

ELECTRICAL REQUIREMENTS \_ \_ \_ 120V, 60Hz, 15 AMPS, 1 PH
 (UNIT MUST BE ON A NON-GR, DEDICATED OUTLET)

 $\cdot$  operating gas pressure \_ \_ \_ NAT: 5.0" WC LP: 10.0" WC

 $\cdot$  installation clearance \_ \_ \_ \_ 0" side cabinet

\* - TO FLAMMABLE SURFACE OR BOTTOM OF HOOD 30" MINIMUM \* 30" MINIMUM 13" 18" MINIMUM 11/16" MINIMUM TO SIDE TRIM 36" MAXIMUM 30" MINIMUM ADJUSTABLE LEGS **CLEARANCES**